

Catalog #:

Туре:


Date:

Project: Notes:

2" Acrobat Shallow Plenum LED Downlight

IC/CP Shallow Plenum Housing

Round or Square / Trimmed or Trimless



ССТ	Delivered Lumens	Efficacy
3000K	795lm	79lpw
3000K	1184lm	79lpw
	3000K	3000K 795lm

Lumens will vary depending on CCT, optic & lens option

Description

- Acrobat Air Tight IC/Chicago Plenum downlight delivers up to 1184lm through a 2" aperture with four optical distributions. Delivered lumens are maintained in different ceiling thicknesses.
- Driver and LED are serviceable from below ceiling, access to branch circuit requires above ceiling access

Field Replaceable LED Light Engine

- 10W, or 15W LED with 2 SDCM binning
- 2700K, 3000K, 3500K, or 4000K at 90 CRI
- Field replaceable optics available in spot, narrow, flood, or wide flood
- 50,000 hours at 70% lumen maintenance (L70)

Field Replaceable Dimming Driver

- Power factor > 0.9, 50/60Hz
- 120-277V input
- 0-10V Dimming
- TRIAC & ELV dimming (120V only)
- Complies with IEEEC62.41 surge protection

Housing

18 gauge galvanized steel housing and junction box with 1/2" trade size knockouts. Includes universal butterfly brackets to accommodate C-Channel, adjustable bar hangers, and EMT. C-Channel is recommended for T-bar ceilings and must be ordered separately. Adjustable wood joist bar hangers are included.

Ceiling Thickness

- Standard collar accommodates 1/2" to 5/8" ceiling thickness.
- Extended collar accommodates 1/2" to 1-1/4" ceiling thickness.
- Ultra long collar accommodates 1/2" to 2" ceiling thickness.
- See line drawing for minimum plenum depth requirements.

Accessories

Accommodates up to two media accessories with frosted, solite, clear, and linear spread medias. Accommodates one media when hex louver is selected. Media holder accessory required to fit media.

Shower Trim

- Round spun aluminum trim with anodized finishes, consult factory for custom finishes
- Square die-cast aluminum trim with powder coat finishes, consult factory for custom finishes
- · Trimless mud plate and wood ceiling option available

Reflector Options

- Round reflectors available in 5 different powder coated and specular finishes.
- Square reflectors available in 4 different powder coated finishes.

Flange Options

- Round and Square flanges available in 4 different powder coated finishes
- Flanged or trim less options

Emergency

Remote emergency battery backup system available

Listing/Warranty

- Five (5) year limited warranty
- UL listed to US and Canadian standards for damp locations
- UL listed to US and Canadian standards for wet locations when shower trim is installed
- Meets ASTM E283 standards
- Meets CEC Title 24 JA8 High Efficacy LED requirements
 Can be used to comply with 2016 Title 24 Part 6 high
- Gan be used to comply with 2016 fittle 24 Part 6 high efficacy LED light source requirements
 CCEA approved Chieges reted
- CCEA approved Chicago rated



Туре	Wattage	Driver		CCT / CRI	Optic	Aperture	Collar Shape	Rev	Ceiling Thickness	Hanger Bar
A2-SP (IC/CP)	10 (10W) 15 (15W)		(ERP, Universal Dim, Triac/ELV/0-10V 1% 120-277V) (Remote ERP, Universal Dim, Triac/ELV/0-10V 1% 120-277V)	27 (2700K / 90 CRI) 30 (3000K / 90 CRI) 35 (3500K / 90 CRI) 40 (4000K / 90 CRI)	30 (Narrow Flood) 50 (Flood)	-R (Round) -S (Square)	(blank) (Flanged) TL (Trimless) WC (Wood Ceiling)	00	(blank) (Up to 5/8") -1 (Up to 1-1/4") -2 (Up to 2")	(blank) (Standard) - LCB-24 (24" C-Channe - LCB-48 (48" C-Channe

Forward and reverse phase dimming at 120V only
 Driver is accessible from below ceiling.

Trim Order Matrix (Example: A2-1RWH-WH-NL-00)

Trim	Aperture	Reflector I	Finish	Flange Finish		Optional Shower Trim		Rev
A2-1	R (Round) S (Square)	WH CA ³ BL SA BZ	(White) (Clear Alzak) (Black) (Satin Aluminum) (Bronze)	-WH -BL	(Trimless / Wood Ceiling) (White) (Black) (Satin Aluminum) (Bronze)	-FR -MP	(No Lens - damp location) (Frosted - wet location) (Solite - wet location) (Clear - wet location)	-00

Optics

3. Available in round aperture only

Accessories (Note: Media holder required)



A2-10-OPTIC	
A2-30-OPTIC	(30° Narrow Flood)
A2-50-OPTIC	(50° Flood)
A2-80-OPTIC	(80° Wide Flood)

Emergency Battery Backup

EM-1000 (25W LED Remote Inverter) EM-1002 (10W LED Remote Emergency Driver) EM-1003 (35W LED Remote Inverter) EM-1004 (50W LED Remote Inverter)

Spec-00107 Revised 10/24/2022

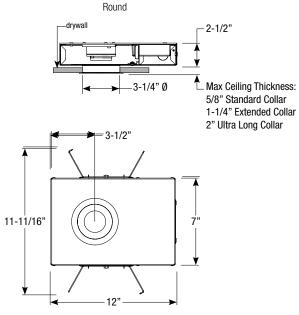


2" Acrobat Shallow Plenum LED Downlight

IC/CP Shallow Plenum Housing

Round or Square / Trimmed or Trimless

Housing	Dimensions
---------	------------

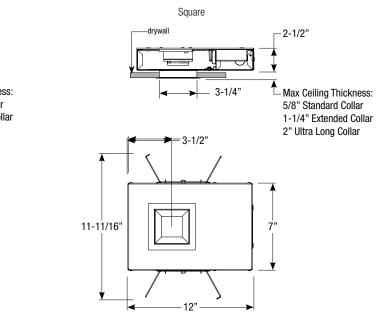


Ceiling Cut-out: 3-3/8" Ø

Catalog #:

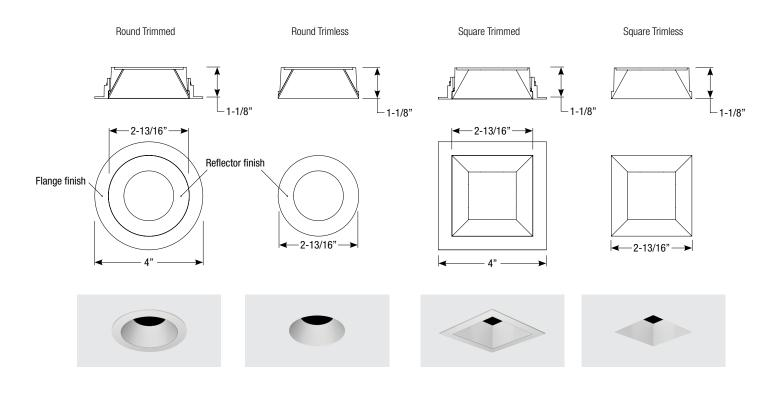
Type: Date:

Project: Notes:



Ceiling Cut-out: 3-3/8" x 3-3/8"

Trim Dimensions



Spec-00107 Revised 10/24/2022

